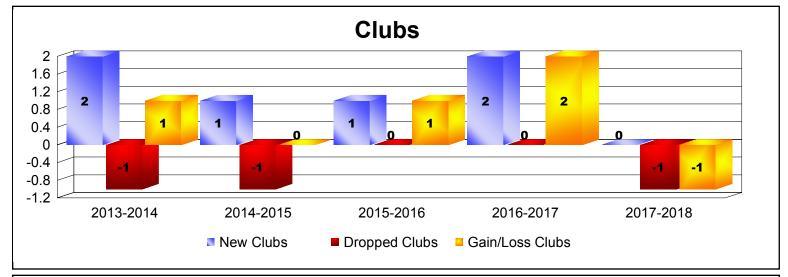
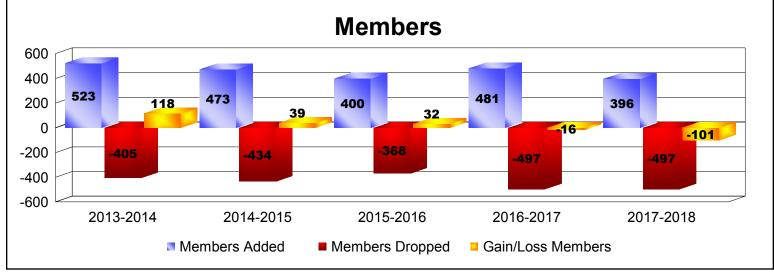
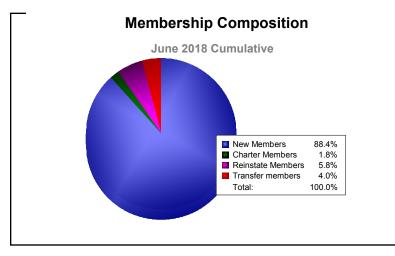
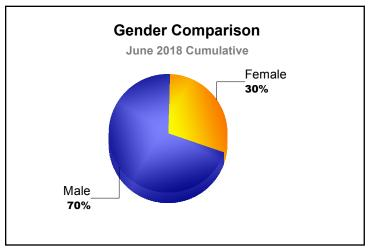
District 300 E1 As of June 2018 Cumulative

Year	New Clubs	Dropped Clubs	Gain/ Loss Clubs	New Members	Charter Members	Reinstate Members	Transfer Members	Total Member Added	Total Members Dropped	Gain/ Loss Members
2013-2014	2	-1	1	410	73	29	11	523	-405	118
2014-2015	1	-1	0	404	36	20	13	473	-434	39
2015-2016	1	0	1	314	42	34	10	400	-368	32
2016-2017	2	0	2	368	68	26	19	481	-497	-16
2017-2018	0	-1	-1	350	7	23	16	396	-497	-101
Average	1	-1	1	369	45	26	14	455	-440	14









MBR0065 Page 1 of 1 8/27/2018 9:23:06AM